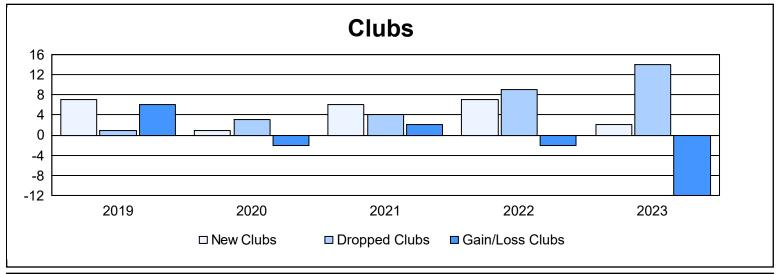
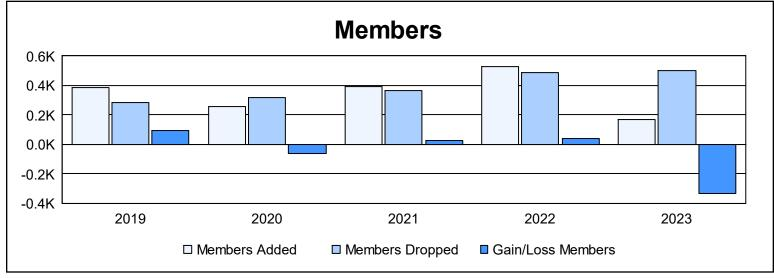
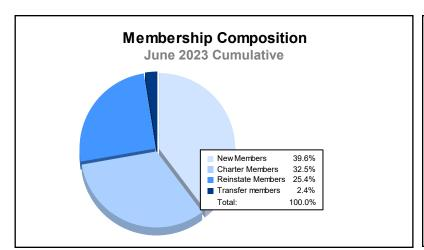
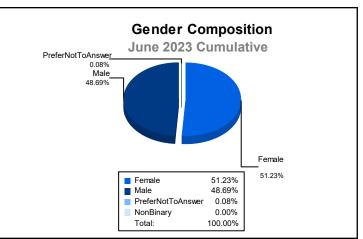
District M 2 As of June 2023 Cumulative

Year	New Clubs	Dropped Clubs	Gain/ Loss Clubs	New Members	Charter Members	Reinstate Members	Transfer Members	Total Member Added	Total Members Dropped	Gain/ Loss Members
2018-2019	7	1	6	152	203	22	6	383	287	96
2019-2020	1	3	-2	201	44	5	4	254	317	-63
2020-2021	6	4	2	225	141	20	6	392	364	28
2021-2022	7	9	-2	302	208	18	3	531	489	42
2022-2023	2	14	-12	67	55	43	4	169	503	-334
Average	5	6	-2	189	130	22	5	346	392	-46









MBR0065 Page 2 of 2 9/8/2023 4:12:48PM